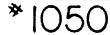
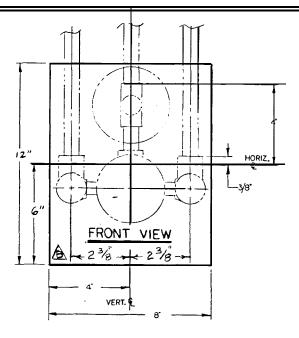
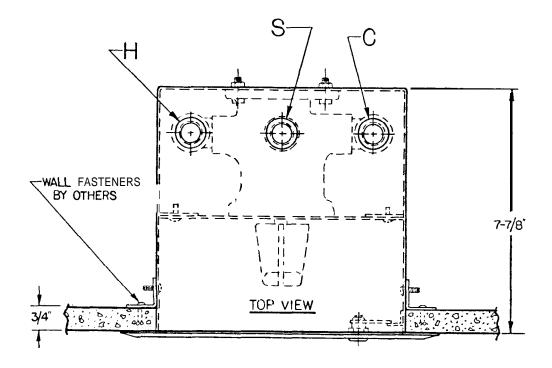
## INSTALLATION INSTRUCTIONS





- SELECT POSITION ON WALL WHERE FIXTURE IS TO BE INSTALLED. STRIKE HORIZONTAL AND VERTICAL CENTERLINES.
- 2. PROVIDE 12" HIGH x 8" WIDE OPENING CENTERED AS SHOWN.
- 3. FOR 3/4" WALL THICKNESS, ANCHOR BOX USING (4) TABS ON SIDES. IF WALL IS GREATER THAN 3/4", REMOVE TABS USING HEX KEY PROVIDED AND ANCHOR TO WALL THROUGH HOLES IN SIDES OF BOX. (ANCHORING SCREWS BY OTHERS.)





**INSTALLATION INSTRUCTIONS**