

S19-310SC **Drench Shower and Eyewash Unit with Dust Cover**

- Exceeds American National Standard Z358.1 Specifications
- Galvanized Steel Protected with BradTect® Safety Yellow Coating or All Stainless Steel
- Combination Units may be Top-Supplied or Mid-Supplied
- · Universal Identification Sign and Inspection Tag Included
- · Full, One-Year Warranty
- SpinTec[™] showerheads are covered by one or more of the following patents: 8113446; D594,089; D669,555; Reg. Comm. Des. D001079560-0001. Other patents pending.
- · Classified by Underwriters Laboratory Inc. to ANSI Z358.1

Specifications

Combination Drench Shower and Eyewash Unit saves space and fits easily into any work environment. Shower valve operates quickly by a pull rod with a triangular handle. Shower provides a superior washdown with a more even spray pattern. Eyewash operated by a large, highly visible push handle. Safe, steady water flow under varying water supply conditions from 30-90 PSI is assured by integral flow control in the sprayhead assembly. NOTE: The ANSI Z358.1 standard requires an uninterruptible supply of flushing fluid at a minimum 30 PSI flowing pressure.

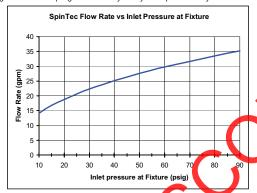


This plumbing fixture is not intended to dispense water for human consumption through drinking or for preparation of food or beverages.

Standard Equipment

SpinTec™ Showerhead

High performance corrosion-resistant stainless steel showerhead measures 11/2" (38mm) in diameter. SpinTec drench showerhead features integral 22 GPM flow control, conserving water and helping to accurately size your tepid water system.



Eyewash Bowl and Hinged Dust Cover

1034" (273mm) diameter corrosion-resistant stainles

Standard Sprayhead Assembly

Stainless steel sprayhead assembly with four soit flow eyewash heads and protective sprayhead covers. Safe, steady water flow under varing water supply conditions from 30-90 PSI is assured by integral flow control in the sprayhead assembly.

Shower Valve

Stainless steel 1" NPT stav-open ball valve. Operated by a stainless steel pull rod with triangular handle.

Eyewash Valve

Stainless steel 1/2" NPT stay-open ball valve hand operated by a stainless steel push handle.

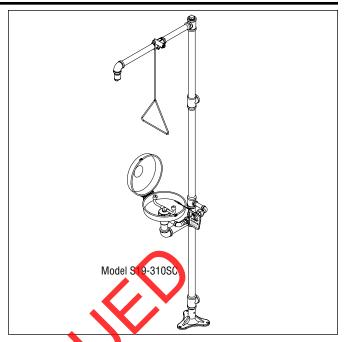
Pipe and Fittings

11/4" stainless steel

Water Supply

11/4" NPT.

1/10/2014 Page 1 of 2 This information is subject to change without notice. Bradley_SafetyCombi_S19-310SC





nay require the installation of a backflow prevention valve to complete proper installation. Compliance with local codes is the responsibility the installer. Valve must be tested annually to verify that it is functioning properly. Backflow prevention valves are not included with the fixture and may be polied by the contractor or purchased from Bradley Corporation.

Model	Description
□ S19-310SC	Drench Shower and Eyewash with Hinged Dust Cover - All Stainless Steel Unit
□ S19-2200	Navigator EFX60 - Emergency Thermostatic Mixing Valve

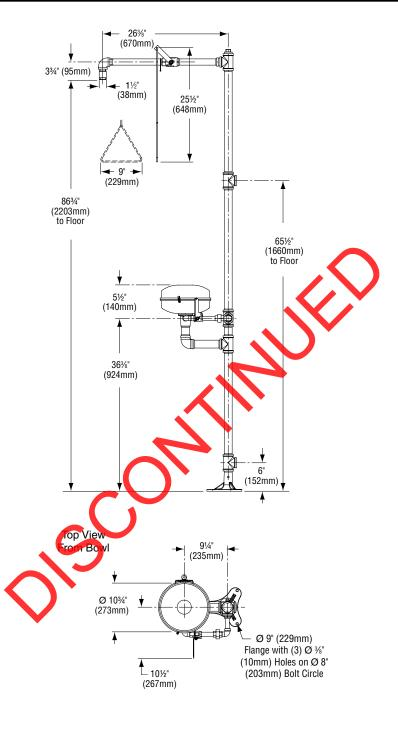




© 2015 Bradley P.O. Box 309. Menomonee Falls. WI 53052-0309 800 BRADLEY (800 272 3539) +1 262 251 6000 bradleycorp.com









All dimensions assume standard thread engagement. Variations in manufacturing allow for +/- 1/8" (3mm) per threaded joint. To find the tolerance of a dimension, add the number of thread joints in between a dimension and multiply it by 1/2" (3mm).