

\$59-2045 (TMV45) Standard Thermostatic Mixing Valves

- · Reliable liquid-filled thermostat
- · Integral strainer checkstops on inlets
- Adjustable set point within temperature range
- · Accurate temperature control
- · Positive shutoff of hot supply when cold supply is lost
- Easy installation and serviceability
- · Dirt and lime resistant
- · Factory assembled and tested
- Universal mounting capability
- · Cabinet Features
 - 18 gauge body & door
- Left hand hinge
- Cylinder Lock
- Inlet/outlet knock out holes for mounting flexibility
- Stainless steel or baked white enamel finishes
- Surface mounted or recessed style with flange

Valve Specifications

Maximum Operating Pressure

125 PSI (860 kPA)

Maximum Inlet Temperature

200° F (93° C)

| lempera | ature Kange | Set Point |
|---------|----------------------------------|----------------|
| Std. | 85° F (29° C) to 135° F (57° C) | 110° F (43° C) |
| Low | 50° F (10° C) to 100° F (38° C) | 80° F (27° C) |
| High | 100° F (38° C) to 150° F (66° C) | 130° F (54° C) |

Flow Capacities - GPM

| Model | Min. | n. Pressure Drop – PSI | | | | | | | | |
|-----------|-------|------------------------|------|------|------|------|------|------|--|--|
| Model | Flow* | 5 | 10 | 15 | 20 | 30 | 45 | 60 | | |
| \$59-2045 | 5.0 | 12.0 | 17.0 | 21.0 | 25.0 | 31.0 | 37.0 | 42.0 | | |

Flow Capacities - L/Min

| Model | Min. | | Pressure Drop – Bar | | | | | | |
|-----------|-------|------|---------------------|-------|-------|-------|-------|-------|--|
| Model | Flow* | .5 | 1.0 | 1.5 | 2.0 | 2.5 | 3.0 | 4.0 | |
| \$59-2045 | 18.9 | 60.0 | 91.0 | 115.0 | 135.0 | 153.0 | 170.0 | 200.0 | |

^{*}Recirculation system only (See diagram on Page 2). When properly installed near the hot water source with a **continuously operating** recirculation pump, the valve will maintain set temperature with a .5 GPM (2.0 L/Min) draw from the plumbing system.

Code Compliance and Certifications

ASSE 1017 & cUPC certified.









Standard product selections contained within this document are third party CERTIFIED to NSF/ANSI 372 meeting the Lead-Free content requirement. Any product configured with custom options will be COMPLIANT with NSF/ANSI 372 meeting the Lead-Free content requirement.

Engineer's Approval_____

Page 1 of 4 12/19/2017 This information is subject to change without notice. Bradley_TMV_Standard_TMV45



| Valve Model | |
|-------------|------------------------------------|
| Model | Description |
| □ S59-2045 | Standard Thermostatic Mixing Valve |

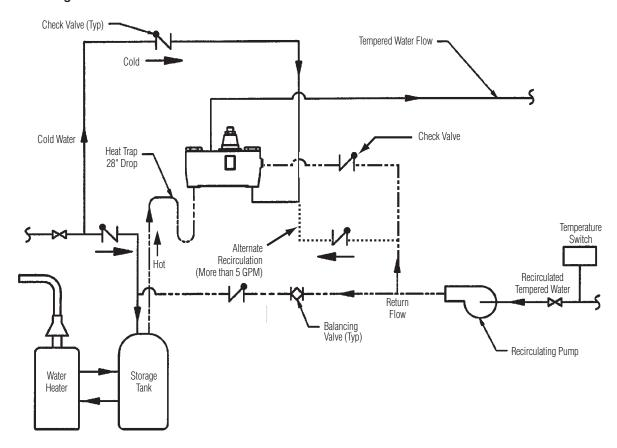
| Configurable \ | Valve Model (select one) |
|----------------|--|
| Model | Description |
| □ TMV45 | TMV45 Thermostatic Mixing Valve with Options |
| ☐ CAB-TMV45 | TMV45 Thermostatic Mixing Valve Cabinet Only |
| Optional Valve | |

| Ontional Value Co | lastions |
|---------------------------|--|
| Optional Valve Se | iections |
| Finish | |
| □ R | Rough Brass (standard) |
| □ C | Chrome Plated |
| Thermostat | |
| □ S | Standard Range Thermostat |
| □ L | Low Range Thermostat |
| □Н | High Range Thermostat |
| Thermometer | |
| □ T | Dial Thermometer |
| □ 0 | None |
| Bracket | |
| □ B | Wall Mounting Bracket |
| □ 0 | None |
| Piped Assembly | |
| □ P | Piped Assembly with Inlet and Outlet Shutoff |
| | Piped Assembly with Outlet Shutoff |
| □ 0 | None |
| Optional Cabinet | Selections |
| Cabinets (includes bracke | t) |
| □ SS ` | Surface Mount Stainless Steel |
| □ RS | Recessed Stainless Steel |
| □ SE | Surface Mount White Enamel |
| □ RE | Recessed White Enamel |
| □ 0 | None |
| Window | |
| □ W | Plexi-Glass Window in Door |
| □ 0 | None |

© 2017 Bradley
P.O. Box 309, Menomonee Falls, WI 53052-0309
800 BRADLEY (800 272 3539) +1 262 251 6000
bradleycorp.com



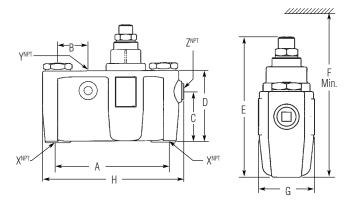
Recirculation Diagram



Dimensions - Inches (mm)

| Mode | el | Α | В | C | D | E |
|------|------|---------|--------|------------|-------------|---------|
| S59- | 2045 | 7 (178) | 2 (51) | 3-1/4 (84) | 4-3/4 (119) | 8 (203) |

| Model | F | G | Н | X ^{NPT} | Y ^{NPT} | Z ^{NPT} |
|-----------|----------|------------|-------------|------------------|------------------|------------------|
| \$59-2045 | 14 (356) | 3-1/8 (79) | 9-1/4 (234) | 3/4 | 1 | 3/4 |

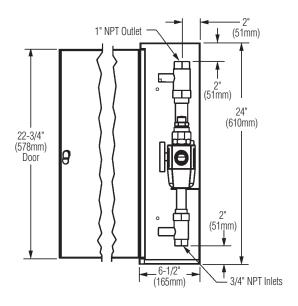


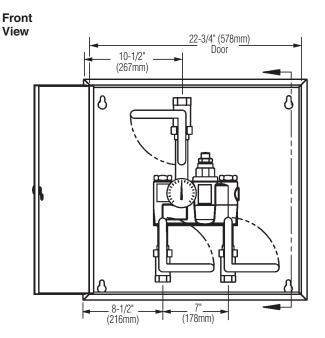
Page 2 of 4 12/19/2017 This information is subject to change without notice. Bradley_TMV_Standard_TMV45 © 2017 Bradley
P.O. Box 309, Menomonee Falls, WI 53052-0309
800 BRADLEY (800 272 3539) +1 262 251 6000
bradleycorp.com



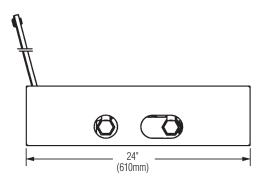
Dimensions — TMV45 Surface Mounted

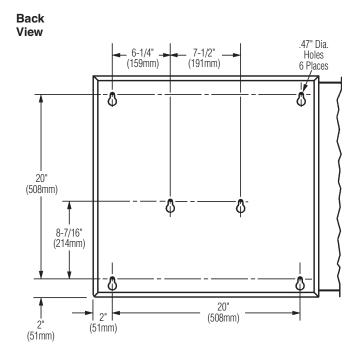
Side View





Bottom View





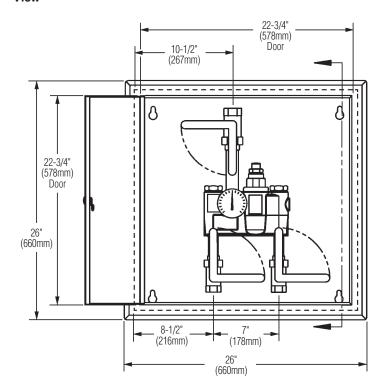
Page 3 of 4 12/19/2017 This information is subject to change without notice. Bradley_TMV_Standard_TMV45

© 2017 Bradley
P.O. Box 309, Menomonee Falls, WI 53052-0309
800 BRADLEY (800 272 3539) +1 262 251 6000
bradleycorp.com

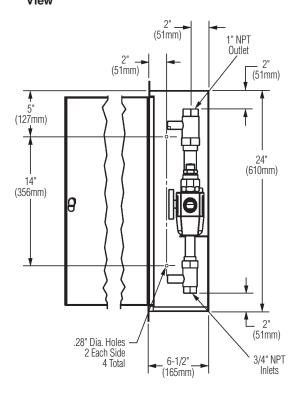


Dimensions — TMV45 Recessed

Front View



Side View



Bottom View

