





- Exceeds American National Standard Z358.1 Specifications
- Galvanized Steel Protected with BradTect® Safety Yellow Coating
- Universal Identification Sign and Inspection Tag Included
- Full, One-Year Warranty
- SpinTec<sup>™</sup> showerheads are covered by one or more of the following patents: 8113446; D594,089; D669,555; Reg. Comm. Des. D001079560-0001. Other patents pending.
- Classified by Underwriters Laboratory Inc. to ANSI Z358.1

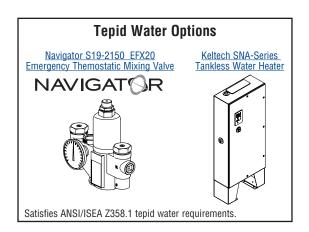
# **Specifications**


This unit is made specifically for areas subject to freezing. Compact drench shower fits easily into any work environment. Shower valve operates quickly by a stainless steel push flag handle. Shower provides a superior washdown with a more even spray pattern.



This plumbing fixture is not intended to dispense water for human consumption through drinking or for preparation of food or beverages.

Model	Description
□ \$19-120HFP	Frost-Proof Wall-Mounted Drench Shower
□ S19-2150	Navigator EFX20 - Emergency Thermostatic Mixing Valve







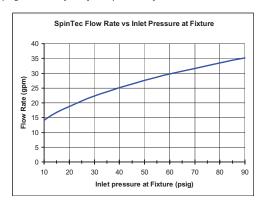


# **Frost-Proof Wall-Mounted Drench Shower**

# **Standard Equipment**

### SpinTec™ Showerhead

3.1" (78.7mm) diameter highly visible yellow impact-resistant plastic for high visibility in emergency situations. SpinTec drench showerhead features integral 22 GPM (83.3 L) flow control, conserving water and helping to accurately size your tepid water system.



#### **Frost-Proof Shower Valve**

Chrome-plated brass 1" NPT stay-open valve. Hand operated by a stainless steel push handle. Standard depth 36" (914mm). Special order for other bury depths (18", 48", 60", 72").



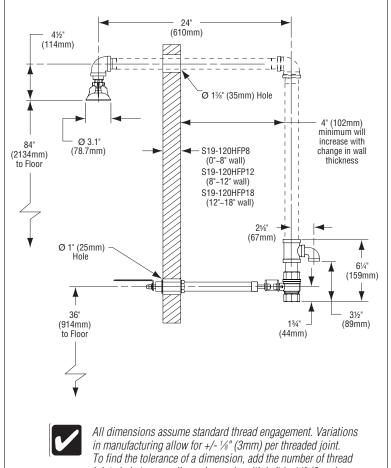
Special order depths are non-returnable.

#### **Pipe and Fittings**

1" galvanized steel with BradTect® safety yellow coating. Standard wall thickness is 8"-12". Special order for other wall thicknesses. (0"-8" or 12"-18").

### **Water Supply**

1" NPT.



joints in between a dimension and multiply it by 1/8" (3mm).